

Your Tree Saddle Headquarters
"Making Mobile Better"



6652 County Road 203 Millersburg, OH 44654

330.674.9609

# Who We Are...

Mobile Hunting Solutions is a branch of Hill Country Bows. As mobile hunters ourselves, we are constantly testing and researching new products and methods that make mobile hunting better, safer, and more comfortable. Mobile Hunting Solutions was created to bring these products to the plain community.

# Mission Statement...

To share our passion for mobile hunting by providing top quality, innovative products to the plain community.

To promote education and understanding on safe, effective methods of use.

# Our Purpose...

Our company exists because of the ever growing interest and demand in saddle and mobile hunting. Your requests, comments and suggestions are vital for us to be your foremost supplier for innovative, quality, mobile hunting products.

# **Advantages of Saddle Hunting**

- Extremely Lightweight Tree Saddles: Tree Saddles are lightweight, making you more mobile. Perfect for the Public Land Owner! Make sure to check out our new Ultra-Light saddle hunting steps for the ultimate lightweight hunting pack.
- Little to no noise: With tree saddles, you don't get the noise typically associated with putting up tree stands.
- Hunters Safety: While there have been lots of hunters who have fallen from <u>conventional tree</u> <u>stands</u>, when saddle hunting correctly you are tethered to the tree from the moment you leave the ground until you step back on it after the hunt, making it almost impossible to fall.

Ropes and components are commonly rated at over 5,000 lbs. breaking strength, certified for climbing. We use the same type of ropes and fittings that rock climbers and tree trimmers depend on each time they climb.

Our saddle systems range from the extreme minimalist Recon to the deluxe comfort of the JX3 Hybrid Saddle Seat.

We have put together a selection of products from entry level to the latest ultralight gear.

# **Product Selection**

This catalog provides a brief introduction to saddle hunting and mobile climbing systems.

Space does not allow us to feature every product we have available, so please call us with your requests, we may have it on hand!

Due to remaining shortages and shipping issues, prices can change rapidly. Prices subject to change without notice.

# Order early to avoid the fall rush!

All metal products, platforms, etc. are subject to backorders and production delays.

# **Liability Disclaimer:**

Any climbing activity can be dangerous. Knowledge is important. By placing an order with us, you, the customer, assume all responsibility to understand and apply safe methods of use. Mobile Hunting Solutions assumes no liability for injuries resulting from the use of any product we sell.

# **Getting Started in Saddle Hunting**

To get started in saddle hunting you need 5 simple, but essential pieces of gear:

- 1. Saddle
- 2. Tether Rope
- 3. Lineman's Rope
- 4. Platform
- 5. Climbing System

Many experienced saddle hunters will modify or customize their outfit, but these are the basics you need to get started.

# Saddle

Your saddle is a large part of how comfortable you are in the tree, which determines how long you hunt and remain still.

There are 3 main saddle types being manufactured today, including Single Panel, Two-Panel and Hybrid Type saddles.

# SINGLE PANEL SADDLES

Single panel saddles have one fabric or mesh panel that supports your bottom. The benefits of a single panel are that they are the simplest design and require the least amount of adjustments.

# **TWO PANEL SADDLES**

Two panel saddles have two smaller panels of fabric or mesh that connect at the sides. This allows you to adjust the panels to suit your needs. The panels can overlap or touch to create a single panel feel, or slide them apart so one is under your bottom more and the other is higher on your waist. Sliding the top panel even higher gives more back support.

# **HYBRID SADDLES**

The JX3 Hybrid Saddle is in a class of its own. A comfortable mesh seat and back panel combine with adjustable side straps that let you find the perfect angle for your back. It's like sitting in your favorite lawn chair.

The down side is more bulk and weight. The webbing bridge and adjustment straps can look a bit confusing until you learn how to use them properly, but they include a good instruction manual.

# **Tether Rope**

The tether rope is what goes around the tree once you're at hunting height and connects to the bridge rope on your saddle with a carabiner. It's your lifeline in the tree. The tether will have a loop on one end and a stopper knot on the other end, with a sliding prussic knot that can be moved up and down the rope to adjust your position on the tree.

# Lineman's Rope

The second rope you'll need is the lineman's rope, which is similar to the tether, but has two carabiners – one on the prussic knot like the tether and the other on the loop end, which will allow you to remove the lineman's rope from your saddle by simply unclipping it from the lineman's loop on your saddle. The lineman's rope goes around the tree to stabilize you so you can hang climbing sticks or your platform hands free.

It's not worth risking your life to save a few bucks. Get both a tether and lineman's rope!

# Parts of a Tree Saddle



Saddles are usually either single panel or two-panel. Both have their fans. We offer both styles, but do have a preference for two-panel saddles.

# Saddle Seat

This is what you sit in.

# **Waist Belt**

Keeps the saddle from falling off when you stand or walk.

# **Leg Loops**

Prevents the saddle from slipping upward, a safety feature.

### Bridae

A rope or webbing bridge is what you clip into to support your weight.

# Lineman's Loops

One on either side of your saddle. Used with lineman's rope to keep you safe while climbing or positioning steps or platforms.

Most saddles also feature **Molle loops**. Loops are sewn into the saddle to allow gear items to be attached, such as pouches for your ropes, to hang sticks on when climbing, etc.

# Tree Tether Rope



The tether is your connection to the tree. It attaches to the saddle bridge with a carabiner clip, which is connected to the prussic knot. The prussic slides up or down to adjust your seat height and locks in place when tension is applied.

# Lineman's Rope

The lineman's rope keeps you safe during a climb and allows you to use both hands for setting sticks or steps.



# Saddles in Use

A saddle allows you to hide behind the tree, but still take a shot at any place around the tree.







# JX3 Hybrid Saddle System

The JX3 Hybrid Saddle System is unlike any saddle out there. It's called a Hybrid System because it is designed as a saddle and pack system, all in one easy to carry package.

The comfort mesh seat and mesh back panel adjust to provide the ultimate in all day comfort.

Extra gear straps and slots in the frame allow you to attach and carry your sticks, pack, etc. much like a regular frame pack.

This saddle has become very popular with crossbow hunters. Yes, it has more bulk and weight than other saddles, but it's still much lighter and easier to carry than the 20 lb. climber you used to lug around.

This saddle may feel more "enclosed" to you, which some hunters find more appealing. It is not a handicap though. You will find that with a little practice, you can maneuver for all shot angles just like other saddles.



Mesh seat & back



Full back support



Hide behind the tree



All day comfort, adjustable back



Excellent for gun or bow



Easy to pack in with the pack straps built in.





#1115

\$499.00

# Specs/Features:

- 13 lbs
- Tether and Lineman ropes are included

Use Tip: We suggest taking off your prussic and adding a Ropeman 1 to your tether. This will make it much easier to adjust your position.

# Maverick Ultralight Saddle Kit

Super light, strong and comfortable mesh



\$339.00



construction. Features the Latitude rope cinch waist band for quiet buckleless adjustment. The 4" webbing top and bottom gives the proper support while the mesh middle panel cradles you in comfort. One of the best saddles in this price range. One size.

#LMS \$219.00 Saddle Only

**#LMSK Kit Includes:** 

- Saddle
- · Ape Canyon Pouch
- 8mm Predator Ropes

# Workhorse Saddle Kit

The working man's best friend. Sit in complete safety and comfort, with 360° maneuverability around the tree for that perfect shot at any angle. Built in pockets with easy top zip access for your ropes, range finders, pretty much anything you need in the tree. Comes complete with the 11mm tether and linemans ropes. Also included is Tethrd's super comfortable Recliner Backband for that final touch on all day comfort. Mossy Oak Bottomland

Sizing: Medium - 26"-32" waist; X Large - 32"-38" waist

#GRITSK \$305.00

**Medium Size** 

#GRITSKXL \$319.00 **XL Size** 



# Venatic Saddle Kit

USA MADE – Ultralight saddle hunting refined. One of the most comfortable saddles you will ever sit in and one of the lightest in existence, meet the VENATIC SADDLE. A saddle designed to let you HUNT ... designed to let you BE MOBILE.

# Features:

- USA MADE
- 30 oz (includes bridge/carabiner)
- · Rubberized Waistband
- Ultralight fabric
- Durable Foldback lineman loops
- Adjustable Waist Buckle and **Band Position**
- 33" Adjustable <sup>3</sup>/<sub>8</sub>" Rope bridge. Removable. Comes with Prussic and Black Diamond Carabiner



# Sizing: Medium - Up to 36" waist Large - Over 36" waist

#1112 \$349.00 Saddle Only

Saddle Kit Includes: Saddle

\$499.00

#1114

- · Ape Canyon Pouch
- 8mm Predator Ropes



# Crüzr XC Saddle Kit

Voted one of the top saddles and considered one of the most comfortable saddles available. The XC has a pleated mesh "Xpansion Chamber" that forms to you and adds next level comfort and support. Kit contains XC Saddle, 8mm Predator Tether and Lineman's ropes with prussic tender for smooth one hand adjustability and Ape Canyon Saddle Pouch.

# Saddle Features:

- · Quick Release Buckles
- Adjustable Amsteel Bridge
- Pleated Xpansion Chamber Seat

#CXCSK \$469.00

Saddle Kit

#CXCS \$320.00

Saddle Only

Sizes Available:
Medium - 30" to 36" waist
Large - 36" to 42" waist



# Crüzr XC Saddle in Asio Camo



Our Best Selling Saddle is now available in the popular Asio camo pattern!

#CXCAK \$497.00
Saddle Kit

#CXCA \$348.00

Saddle Only

Sizes Available: Medium - 30" to 36" waist Large - 36" to 42" waist

# **Buzzard Roost Saddle Kit**

A true two-panel saddle with patent pending design that redefines comfort and versatility for every hunter. This innovative saddle allows you to dial in your comfort level, accommodating various positions—leaners, sitters or high and low tethers.





### **#BRSK** \$499.00

# Kit Includes:

- Saddle Medium or Large
- Ape Canyon Pouch
- 8mm Predator Tether and Lineman's Ropes



Optional Yoke





Easily attached suspender voke



# Nimbus Saddle

This saddle is a great option for the smaller framed or youth hunter.

# Features:

- 24 oz. with bridge
- · Weight rating: 300 lbs.
- Adjustable Amsteel® bridge clip on

# **#TLNK** \$340.00 Kit Includes: Saddle Ape Canyon Pouch

**#TLNS** \$189.00 Saddle Only



S/M - 28" or less Waist M/L - 28" - 37" Waist L/XL - 38" - 44"+ Waist

# Land Baron Saddle

· 8mm Predator Tether and

Lineman's Ropes

Own the public land. The Land Baron is light, comfortable and packs up very compactly. It has a nice full cut design for more coverage and support.



- Saddle M/L (one size)
- Ape Canyon Pouch
- 8mm Predator Tether and Lineman's Ropes



#ACOLBS \$169.98 Saddle Only

Sizing: M/L - 28" - 37" Waist

# Wood Deluxe Saddle Kit



The Wood Deluxe is a feature-packed, lightweight, comfortable saddle. Premium comfort at a working man's price. Features expandable seat panel similar to the Crüzr Saddle for a super comfortable experience.



### Features:

- Krytek Camo
- Adjustable bridge
- Side buckle straps and movable bridge loops allow you to fine tune hip and leg comfort.

# #ACOWS \$259.00 Saddle Only Sizes Available: Medium - 28" to 32" waist Large - 32" to 38" waist

#ACOWK

\$416.00

### Kit Includes:

- Saddle
- 8mm Predator Ropes with easyadjust prussic
- Ape Canyon Saddle Pouch

# **Saddle Pouches**

# Zip Top Saddle Bag by Crüzr

Large enough for a complete rappel outfit with an additional outside zip pocket and molle loops for clipping on more gear. Soft touch, quiet fabric construction and easy top zip access.



#2024CP \$40.00

# Trophyline Square Accessory Pouch

A nice sized, lightweight pouch with easy top zip access. Slips into your saddle's Molle loops.





# Hang Free Saddle Pouch

Everything you need in an easy-to-use top zip pouch. Inside and outside pockets. Designed to be left or right side specific for easy of access. Large enough for a rappel kit.

#HFSPL \$54.99

#HFSPR \$54.99

Right Side





# Ape Canyon Saddle Pouch

Large enough for a rappel system, this bag has a spring band to help hold the bag open when putting in your ropes.



#5048

\$31.99

# The Slap Strap by Hunter Safety System

# The simple solution to rope management and climbing safety.

The Slap Strap features an inner spring steel band that grabs the tree and holds your rope in position. A pouch on either side contains both the tether and lineman's rope, each featuring a self-tending prussic knot for a secure hold and easier adjustments.



Can be worn around your waist.



One handed rope adjustments.



No need for a saddle pouch.



Both ropes stow neatly in pouches.





Keep steady going up sticks.



Slide up stays put.

Now you can get your tether rope out and connect it, stow away the lineman's rope back in the pouch. Gear loops on the band let you attach clips or hooks for range finders, etc.





Available with Double or Single Ropes. Each comes with 2 pouches.

#SSTL \$179.00
2 Ropes - Tether & Lineman's

#SSTR \$139.00
Tether Rope Only



Too much slack = Dangerous!



Slack easily adjusted with one hand.


# The MHS Difference


# **8mm Predator Ropes**

All our saddle tether and lineman ropes come rigged with a prussic tender for smooth one-handed adjustability.

All Saddle Kits with ropes will be rigged with tenders.\*

•except the Tethrd Workhorse





# Predator 8mm Ropes

Predator Ropes in popular 8mm thickness. Predator has been used for many years in the thicker 11mm size, which is way more than needed for saddle hunting purposes. The Predator 8mm packs small and handles smoothly. The built in prussic tender makes one handed adjustments a breeze to do.





#CE9T \$108.00



#CE9L \$124.00 Lineman's Rope

# 9mm Canyon Elite Deluxe Ropes

Smooth handling with extreme durability make this a customer favorite. Fitted with the Ropeman I rope grab for silky smooth, one-handed adjustments. Quite simply the best rope you can get. This is the most flexible 9mm rope available.

# Workhorse Platform

The perfect compliment to any saddle hunting set up. Get 360° shooting around the tree with ease and comfort. A great blend of good platform size and minimal weight and bulk. Packs nice and flat for transport and attaches with the included cam strap.

Regular Platform Weight: 3 lbs.

#WHP	\$175.00	
Regular Platform: 12" x 13"		
#WHPXL	\$195.00	



# **Latitude Profile Platform**

This platform is the most compact platform in this price range. The recessed post design and the folding standoff delivers a compact 1½" profile. The front edge has a slight angle to reduce foot pressure points. The angle adjustment knob is easy to access.

Smooth outside edges and slim thickness make this platform a breeze to pack.

Platform Size: 12" x 14" Platform Weight: 3.4 lbs.

#LPL

\$269.00









# The EDP Platform



#3015 \$189.99

Introducing the strongest, sturdiest and most durable platform EVER BUILT! Meet The EDP, The Everyday Platform.

- 13.5" W x 13" D
- One piece Cast Aluminum Platform
- Weight: 3 lbs. 13 oz.
- Platform Leveling System
- Offset Bracket
- · Easy to Use cinch belt included
- Fits trees 4" to 22" diameter
- Non slip ridged grips and texture on top of the platform
- · Boot grabs on the outer edge
- Folds flat with no metal on metal contact
- Strategic outer edge design for accommodating many different foot placements.
- 300 lb. weight limit



# #HLP24

\$299.99

Hyperlite Platform 12" x 12" 2.2 lbs.

# **Hyperlite Platform**

Hyperlite™ – Beyond Ultralight.

- Lighter weighs 2.1 lbs. Made from magnite™ which is 35% lighter than aluminum and 50% lighter than strength equivalent carbon.
- Stronger made from magnite™ which is 22% stronger than aluminum
- Quieter Absorbs 3 times more vibration than aluminum and 10 times more than carbon.
- More Compact Flatstack design allows the hyperlite climbing sticks to pack directly in line with the platform, eliminating the platform's cleat in packability.
- Fits trees 8" 22" diameter.
- · Cam Strap attachment method.
- Weight limit 300 lbs.

# Hang Free® Attachment System



Introducing the premier way to attach platforms or sticks. The sliding prussic knot now has an integrated tender for smooth adjustability. The 3/16 version is great for getting your platform or tree stand rock solid, while the 1/8" is used for climbing sticks.



#HFAS8

\$28.75

1/8" Amsteel®, 8 ft.



#HFAS3

\$36.99

3/16" Amsteel®, 6 ft.

# **Gear Ties**

Useful in so many ways, this is one of our most used accessories. The 18" or 24" gets used to tie sticks together, while the 12" sees uses as a tether locker or attaching our platform to the saddle or a back pack. Rubber coated with a wire core.



#5062	\$13.98
24", 2 pack	

# Specs:

- Comes in 2 pack
- Choose Orange or Black

#5059	\$6.99	
12", 2 pack		

#5060	\$9.90
18", 2 pack	

# Stealth Strips

Silence and camo all your gear! Remove the clink and clank of your sticks fitting together, or any other metal to metal contact. Self adhesive strips are easily cut to fit.

#5040 \$9.00 Sizing: 4" x 24" Roll

#5040XL \$24.95

Sizing: 4" x 72" Roll

NEW Bigger Roll





# **XOP Gear Straps**

A quiet, simple and secure way to strap sticks, platforms or whatever. Tough, stretchable rubber.



#XOOPGS \$12.99



# Climbing System Guide

What's the best way to climb a tree? How do you get up the tree? We get asked these questions a lot. This Climbing System Guide is based on over 20 years of experience using, testing and researching many different climbing methods.

# Climbing Sticks

Sticks are the fastest way up a tree, especially when used with multi step aiders. They are the easiest for most people to learn. The drawbacks are: bulkier, heavier and often noisier. Using stealth strips on your stick contact areas will really quiet them down. Recently much lighter sticks have been introduced such as the Hyperlite, Carbon SS and The Tethrd One. These will cut weight by about one half.

# One Sticking

One sticking is simply using only one stick, usually with a multi-step aider and a specially modified stick with a built on platform. It appeals to many since it lets you climb any tree to any height with only one stick. It is also very compact and lightweight.

# Rope Climbing and 2TC Climbing

It doesn't get lighter or more compact than 2 Tether Climbing (2TC). It's not difficult, but takes time to get the feel for it. Properly done, you can climb any height and back down. Rope Climbing or single rope technique (SRT) requires 30 or more feet of rope and several specialized fittings and learning how to use them. When done properly, rope climbing is the safest way to climb and descend a tree. However, strict attention is required to correct safety methods at all times.

One Sticking, Rope and 2TC will commonly use rappelling as the way to descend a tree since it is the safest and fastest way down. Plus, it's really pretty fun!



Climbing sticks.



A platform provides better foot comfort and maneuverability.



# Proper Lineman's Belt and Aider Use

Using aiders has become very popular because it is a simple way to gain extra height with minimal added weight. Aiders vary from single steps to 3, 4 or even 5 step aiders. Most are made of webbing or tough, but lightweight Amsteel® rope. Aiders are either fixed (stay on the stick), or movable (only one aider is used) and you move it up with you as you climb. There are several important things to remember when using aiders.

- 1. Short aiders are less likely to swing or "kick out" than longer aiders.
- 2. As will all climbing, aider use requires using care and the proper methods of use.
- 3. We believe the following method is the only safe way to use an aider.



 Lineman's belt properly angled up.
 Hands on belt for stability. Adjust slack as needed.



Foot properly seated in aider. Keep toe firmly against the tree. This is extremely important!



3. Move the belt up with every step! Never let it go below waist high.



4. Foot is properly set in aider, with toe firmly against the tree. Leaning your weight into the belt helps maintain your balance.



Ready to move up again.

# Tethrd ONE Climbing Sticks

The ONE climbing stick is the lightest full featured stick on planet
Earth. The one piece step / standoff creates a generous boot step size for comfortable climbing and great traction. This stick is fiddle factor free. The Dynalite rope system with X-locking design is fast, silent and secure. Did we mention easy?

- 16.5 oz. per stick
- 3 pack weighs 3 lbs. 2 oz.
- 4 pack weighs 4 lbs. 3 oz.
- 18½" length
- 17" step to step
- 3 sticks stacked: 20½" long



#ONE-1 \$179.99 Single stick

Order early.
Backorders are common.

#ONE-3	\$472.00
3 Stick Set	



# X-2 Climbing Stick

Excellent foot room and a great value in a solid performing stick. They lock together very easily with a plastic lock tab. The lightest stick in this price range. 27 oz. per stick.



# #X-2-4 \$229.00 Specs/Features: 27 oz. per stick. 6 lbs. 13 oz. per set of 4 (without straps). Cam straps included. 17" between steps.

Single stick

# Skeletors

Introducing the most feature packed climbing stick that won't break your budget.

Skeletors come in 4-pack ready to hunt.

The Skeletors are built with a folding dual step design that folds AWAY from the tree. Folding away from the tree gives the hunter more room for their feet when climbing.

The Skeletors attach to the tree with our patented DynaLite rope and tab. It's the most user friendly, lightweight, simple and fast connection method in history. There are no heavy buckles. There are no mechanical pieces. There is no fiddle factor.

Stacking your Skeletors for transport is a breeze with our built in StickLoc pin system. Simply align the pins and stack away.









# #20<u>09</u>

\$266.00

# Specs/Features:

- Total length (packed): 24"
- Total length (deployed): 20"
- Total length (4 pack): 27"
- Step-to-Step Height: 18"
- Total weight (single): 2 lb.
- · Total weight (4 pack): 8 lb.
- DynaLite Rope: 8.5'
- Weight limit: 300 lbs.

# Carbon SS Climbing Sticks

**Durable - Light - Compact** 

**No Moving Parts.** Metal free. The Carbon SS Climbing Sticks are a single, continuous piece of carbon fiber composite. Extremely rigid but light and quiet.

Fast & Quiet. The new attachment method prioritizes speed & strength.

**Durability at its Finest.** Great for the most rugged hunts. Stronger than many steels & 40% lighter than aluminum.

#CSS-1	\$99.00	
Single Stick		
#CSS-3	\$289.00	
3 Pack		
	\$388.00	
#CSS-4	\$388.00	
#CSS-4 4 Pc		











# #TLRS

\$186.00

Pack of 4 sticks

# The Rival Climbing Sticks

A climbing stick that's budget friendly, easy-to-use and locks on tight with the included cinch strap.

- 4 pack
- · Single tube design
- Fixed double steps
- 19¼" long
- Distance between steps: 17¼"
- Step width: 9"
- 4 pack weight: 7.2 lbs.
- Per stick weight: 1.8 lbs.
- Standoff height: 4½"
- Easy-to-use cinch strap
- Fits 4" 22" tree diameters
  Weight limit: 350 lbs.







The included Amsteel rope will fit up to 20" trees. For larger trees, see page 42 for the HFAS 8' ropes.

A Shown with the SSS Hyperlite stacking system from page 20.



# **Hyperlite Sticks**

Hyperlite™ – Beyond Ultralight.

- Lighter weighs 17½ oz. made from magnite™ which is 33% lighter than aluminum and 50% lighter than strength equivalent carbon.
- Stronger made from magnite™ which is 22% stronger than aluminum. 300 lb. weight rating
- More Compact Flatstack design gives you 4" x 16" double step climbing sticks packed into a height of only 5¼" and will integrate directly with the Hyperlite Platform
- USA Made 100% made in the USA. 6' custom USA Amsteel attachment method with Schwabisch Friction Hitch.

#HL244

\$449.00

Hyperlite Sticks, 4 Pack 18 oz. per Stick. 4.5 lbs. per set #HL251

\$149.00

Hyperlite Sticks, Single Stick 18 oz. per Stick.

These sticks need stealth strips to quiet the contact points. See page 20 for example.

# Stick Stacking Systems

The SSS System: Simple - Silent - Secure

# SSS Latitude System For Carbon SS climbing sticks

Tough 3D printed clips make it a breeze to stack your sticks. Simply slide together and press to lock. Sold per set of 2 clips. One set will connect 3 sticks. If you have 4 sticks, order 2 sets.







#SSSLA

\$26.00

Set of 2 Clips
Sticks not included

# SSS Hyperlite System For Trophyline Hyperlite climbing sticks

3D printed sections press fit securely together, ensuring your sticks stay together until you need them. Comes in a set of 4, double sided inserts which will connect a 4 pack of sticks.

#SSSHL \$42.99

Pack of 4
Sticks not included





# **Hyperlite Stick Packages**

Hyperlite Sticks with SSS System Installed (as shown above)		
2 Stick Set	#HLS2	\$277.49
3 Stick Set	#HLS3	\$406.99
4 Stick Set	#HLS4	\$511.99

# **2TC - Two Tether Climbing**

**USE TIP:** Stiffer rope such as 9mm or larger works best. Not recommended when using the 8mm Predator rope. A single rope Slap Strap is a great option for your top tether.

By adding a few small pieces of gear, you can now climb with just your saddle and ropes. By utilizing a foot loop on your second rope, you create a stand up – sit down climb method.

Here's how it works: Your tree tether is connected to the tree and moved as high as you can reach. Your lineman's belt is connected to the tree like a tether rope, about 12" lower than your actual tether rope. Your foot loop connects to the lineman's rope. This is for your left foot, for most people. Your saddle is hooked to your tether and as much slack taken out as possible. See photo sequence below.



Foot loop set.



Ready for the first step up.



First step up.



Move your tether rope up, then sit down.



With your right knee braced against the tree, move your foot loop tether up.



Grab the tree and stand up for the second move up.

# **2TC Complete Kit**

Includes: Foot loop, Quick link, Ropeman I rope grab and a carabiner\*. The quick link allows easy on and off when you need to go above limbs, and the ropeman lets you raise your loop foot a good bit higher on each move, for faster climbing.

\*Also includes a 1/8" Amsteel® Daisy Chain to use as an extra tether when you need to move around branches.



**#2TCKIT** 

\$119.00



Adjustable Foot Loop

**#2TCLOOP** 

\$12.00

# One Sticking

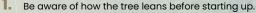
# Why One Stick?

- Carry Less weight and bulk.
- More options in hunting height. Easily, and safely, climb 20, 30 or more feet.
- Use virtually any tree that your rope can reach around. (Don't climb a 4" tree, ok!)
- Allows you to quickly reposition to a different tree if needed.
- Rappelling down is the safest descending method. No worry about slipping or missing steps in the dark.

# What you Need:

Sticks especially designed for one sticking make it much easier and smoother. Sticks with attached platforms mean you don't need to carry a separate platform. Almost all one sticks have a cam cleat and rope for quick and easy attachment and removal. A rappel kit allows you to easily and safely descend. See page 28 for rappel information.







The linemans rope helps steady your climb.



3. Attach your rappel rope to the saddle and clip linemans belt out of the way.



4. Lower to a sitting position and remove your stick.



**5.** Fasten your stick above you again and repeat climb process.



**5.** Always move your tether up with each step to reduce slack.



 A good platform will increase all day comfort and allow better positioning for unexpected shot opportunities.



8. Use your knees to help position and stabilize your shot. Knee pads are advised.

# Wingman One Stick

This stick features a larger, contoured platform that is very comfortable. Set up with camcleat, one stick rope and 2 step sewn webbing aider. An excellent value in a solid performing stick.

# #WM052

\$330.00

# Specs/Features:

- · Length 18"
- Platform 8" x 12"
- 4 lbs. 6 oz.





# Shikar Mini One Stick

Measuring only 10½" long and weighing in at 2 lbs. fully loaded with a 3 step aider attached. If you use a separate platform and just need a way up the tree, this will do it in a very small package.

The steps and standoffs can be unlocked and folded almost flat. If you want one that folds completely flat, call us for options.

Standard stick will come with 2 steps, camcleat, one stick rope and 3 step compact aider.







#SMINI3

\$258.00

# Slick Rick One Stick

Fully set up with a 3 step webbing aider

# Packs flat!

# The ultimate One Stick!

The Slick Rick is the first one stick to be equipped with both a folding top and folding bottom platform for incredible packability. The Slick Rick utilizes an adjustable top platform to give the user the most comfortable angle for your feet.

# #SR100

\$489.00

# Specs/Features:

- Length 12"
- Platform 8" x 13"
- 4.2 lbs.

# Pinch Point One Stick

Lots. Of. Foot. Room. That's what this stick is all about. Works great with the Kozy Kote body suit, or if you just prefer the maximum amount of foot room. For easier climbing, the front section folds up out of the way and can be used as a grab handle to release your stick.



webbing aider



# #PP2412

\$499.00

# Specs/Features:

- Length 12"
- Platform 10" x 14"
- 5 lbs. 11 oz.

# Plain Jane One Stick

This stick features the best mid size platform out there. The platform is wider than most for more foot room, and the slightly bent front edge is just right for improved heel comfort. A great balance of size and weight.

Completely set up with a 3 step aider.







# #PJ243

\$356.00

# Specs/Features:

- Length 12"
- Platform 7½" x 13½"
- 3 lbs. 7 oz.

# Solo One Stick

The most compact, fully functional one stick available. At only 2 lbs. and extremely compact, this is just the ticket for the minimalist hunter. The platform base provides a solid bite on the tree with the unique cam over feature.

The tree rope is the HFAS <sup>3</sup>/<sub>16</sub> Amsteel attachment system with sliding friction knot. This is a super strong, featherweight and completely silent attachment method that simply hooks over the platform button. The HFAS is featured on page 42.

The 4" x 10" platform has a grooved surface for good boot grip when maneuvering for a shot.









\$249.00

# Specs/Features:

- Weight: 2 lbs.
- Size: 10" x 6" x 4"H

# MHS Scout One Stick



A handy size stick featuring the popular compact Scout platform. Completely set up with 3 step aider. Pull up handle included.



# #24513

\$320.00

# Specs/Features:

- · Length 14"
- Platform 4" x 10"
- 2 lbs. 14 oz.

Step to step distance 12".

Available flat or angled.

If unsure, order flat







# MHS Lil Joe One Stick

The "Lil Joe" platform folds up for easier packing and has a angle adjustment knob. Completely set up with 3 step aider.

Note: Image shows a 14" stick – standard size is 12". A very handy minimalist stick.

# #24LJ3

\$398.00

# Specs/Features:

- Length 12"
- Platform 6" x 91/2"
- 3 lbs. 1 oz.

# One Stick Platform Size Comparison





2. Slick Rick 8" x 13"

3. Plain Jane 7.5" x 13.5"



4" x 10"

5. Lil Joe 6" x 9.5"

6. Monarch 6.25" x 10"

# Rappel Systems

Rappelling has rapidly become popular as more hunters realize how much safer, quieter and easier it is compared to the uncertainty of climbing down steps in the dark.

# To rappel you need:

A climbing grade rope, descender, carabiner and a pull down (retrieval) cord. Also commonly used are quicklinks for easier attachment and tether locker clip to keep the loop snugged to the tree.

# Ropes:

Rappel ropes are designed to withstand the force and repeated friction of your descending device. They typically have ratings of over 5,500 lbs. test.

# **Descenders:**

There are various descenders available – from a simple figure 8 to the MadRock Safeguard and Vergo. We recommend using an autolocking descender, such as the Safeguard, that will stop descending as soon as you let go of it. Descender options are shown on page 32.

Did you know you don't need a saddle to rappel? If you are hunting from a stand, you can rappel down provided your safety harness has proper leg straps, lineman's loops and waist belt. Not as comfortable as a saddle, but it works. A common question is, how do you get the rope down? This is done by attaching a pull cord to the tree loop before descending.



Attaching pull down cord.



The right hand controls speed of descent. The left hand opens the brake handle. Always use both hands!



After descending, pulling the loop away from the tree will open the loop. Pull until end is completely free.



# MHS 9mm Rappel Kit

Includes 35 ft. 9mm Canyon IV rope, Quick Link, Tether locker clip, Mad Rock Safeguard Descender, 40 ft. pull down rope with clip on a handy spool for easier cord management. Instructions included.

#2546

\$240.00

Deluxe 40'8mm Predator

Rappel Kit



We are excited to introduce our Deluxe 8mm compact rappel kit. The new 8mm Predator rope is nice and flexible and feeds smoothly through the Vergo descender. The Vergo descender is the best option we have found for the 8mm rope. The Vergo is easily attached or removed from the rope. In our experience, the Vergo tends to feed rope more smoothly than the Safeguard.

- 40' of 8mm Predator Rappel Rope with Sewn Eye
- Vergo Descender
- Quick Link
- Carabiner
- Pull Cord Spool with Clip
- Instructions
- Tether Locker Clip

#258VK

\$240.00



# MHS 35'8mm Rappel Kit

All the features of our Deluxe 8mm kit, but in a 35 foot length and tied on a quick link instead of a sewn eye loop end.

#25358K

\$229.00

# **Build Your Own Rappel Kit**

# Choose Your Rope:



8mm Predator, 40'

**#2538** \$59.98



9mm Canyon Camo, 40'

#2536 \$93.98



9.5mm Ghillie, 40'

#GL40 \$72.00

# Choose Your Descender:



Mad Rock Safeguard

#2047 \$119.00



Figure 8

#24F8 \$26.95



Vergo

#25VD \$119.00

# Choose Your Pull Cord:



40' Clip included

#2546 \$16.00



7/64 Amsteel. Thicker, more tangle resistant. 40'. Clip not included

#AM40 \$27.00



40' Spooled with clip

#ACPRL \$22.00

# Options:



Quick Link

#2541 \$14.00



**Tether Locker** 

**#5074** \$18.00



**Backup Prussic Loop** 

#5074

\$19.00



**Oval Carabiner** 

#4070 \$17.99



**Black Diamond Carabiner** 

#4071 \$15.99



**HMS** Carabiner

#HMSC \$22.95

# Predator 8mm 40' Rappel Rope with Sewn Eye



If you're looking to reduce weight and bulk, this rope will do it. 40" of Predator 8mm rope with sewn eye on one end. Works great as a rappelling rope. Very flexible and compact. The Vergo descender is recommended for this rope.

#2538 \$59.98

Available in bulk length without the sewn eye.

#PR8LF \$1.50/foot



# Canyon Camo Elite 9mm 40' Rappel Rope with Sewn Eye

For those who prefer a sewn eye on the rope instead of a tied on knot, this is a great option. Elite is a more flexible rope than Canyon CIV, and has special cut and wear-resistant fibers added. Feeds smoothly through both the Safeguard and the Vergo.

**#2536** \$93.98



# Ghillie 9.5mm 40' Rappel Rope with Sewn Eye

A good value in a solid performing rappel rope. Stiffer, with a harder surface feel. Available in 2 lengths.



# Rappel Hardware

# Mad Rock Safeguard

Ascending, descending device for climbing and rappelling for 9mm to 11 mm ropes. Auto locking and attaches quickly and easily.



#2047

\$119.00

# Vergo Descender

We are excited to offer this descender to you as another solid option for rappelling and one sticking. Clips on and off the rope easily. We find the Vergo makes it easier to control the rate of descent. The release pad opens a little slower, which gives a smoother descent. The Vergo is also less prone to twist or kink the rope while descending.

Our #1 choice for 8mm ropes, but works well with up to 11mm ropes.



#25VD

\$119.00

# Kong Futura Hand Ascender

Ascender rope clamp for 8 to 12 mm ropes. These are minimalist hand ascenders and very compact. When used with a foot loop, you can use it to climb your rope. Left hand.



#4073 \$110.00

# Kong Duck

Kong Duck rope clamp for 8 - 9 mm ropes. Works great on your lineman belt or your tree tether to quickly adjust length with one hand. These come in black and are an excellent replacement for a prussic. If you are using a lighter rope in the 8 - 9 mm range, this is the mechanical rope clamp you should be using. Must be used with oval carabiner.



# Ropeman 1 Rope Grab

Silky smooth, easy, one-hand adjustments for your lineman's or tether rope. 9mm to 11 mm rope.







#**4074** \$56.99

# SRT Climbing (Single Rope Technique)



Using the Compact SRT Kit

Adding a SRT system to your rappel kit allows you to climb back up your rappel rope. It's quite handy if you drop something, answer nature's call or want to leave the rope in the tree for multiple hunts. A very fast way up a tree.

Getting a Rope in a Tree. The two best options are using a throw ball to get a throw line over a sturdy branch or using a paracord preset which needs to be placed beforehand. Paracord is left in the tree and you use it to pull your climbing rope up when you get to the tree. It is extremely important that you know how to safely get your rope attached up in the tree.



# Using a Foot Loop with the Quick Roll



Notice the correct shortened bridge length. Foot loop is clipped to the ascender. Safeguard is connected to saddle.



Push ascender up.



Standing up while pulling on the rope advances you up easily.

# Using The Quick Roll (no foot loop)



Push ascender up.



Simply pull up to advance.



Repeat.

# CT Quick Roll Hand Ascender





The ultimate SRT climbing ascender. Fits all common rope sizes. The micro pulley gives you a mechanical leverage, making it easy to pull your weight up the rope. Can also be used with a foot loop for the most effortless way up a rope. See page 33 for more information.

#CTQ

\$169.00

# Replacement Amsteel Rope Bridge

Fully adjustable and openable bridge design, now comes in Amsteel. 33" finished length. Right or left hand use. Weighs 2 oz.; 3½ oz. with carabiner.

#2527A

\$59.99



# **SRT Throw Ball**



#25TB

\$22.00

# Compact SRT Kit

The hand ascender is connected to the adjustable foot loop providing a step up, sit down climb. It will fit most climbing ropes – 8mm through 11mm.

#2524

\$144.00

# Compact SRT Kit Includes:

- · Hand ascender
- Carabiner
- Adjustable foot loop



# SRT Foot Loop

Can be used with any of the SRT Ascenders.



**#SRTFL** 

\$19.00

# **SRT Throw Line**

70' of throw line used to get your main line into the tree.

#SRT70

\$19.95

70 ft.





Using the throw line with a throw ball



# Ultimate One Stick Package

# Includes:

- Crüzr Saddle Kit
- Slick Rick One Stick
- MHS 9mm Rappel Kit

#ULTONE \$1198.00



# Plain Jane One Stick Package

# Includes:

- Crüzr Saddle Kit
- Plain Jane One Stick
- MHS 9mm Rappel Kit


#PJONE \$1065.00

# Complete Saddle Packages

We selected our most popular products into complete, ready-to-hunt packages.



# #25LBCP \$749.00 Includes: Land Baron Saddle Kit Set of 4 Rival Sticks EDP Platform Ultimate Compact Gear Hanger Strap Trophyline Knee Savers








#### **Specialized Packages**



# Wood Deluxe Slap Strap Package #WSSP \$1139.00 Includes: • Wood Deluxe Saddle Only • Slap Strap with 2 Ropes & 3 carabiners • Profile Platform • Latitude Carbon SS Sticks, 4 pack • 16' Climb Height rating







#### GC ONE Movable 3-Step Aider

Built with the same quality and pride we put into all of our other products, the GC-ONE Aider was specifically designed to work on the Tethrd One Stick but has quickly become a go to aider for a wide variety of double-step sticks in the 16"-18" range. A 3/16" shock cord allows the GC-One to be stretched over the ends of the steps, giving it a snug fit so you can be confident that it will not move. We also designed the leash to allow you to pull the aider off of the step without having to bend over, making for a very smooth and effortless climb.

While the GC-ONE will work on all doublestep sticks within the 16"-18" range, it may not come off the steps with the leash leaving you to reach down and manually remove the GC-ONE.

This aider makes a great combo with almost any double step climbing stick. With 3 sticks and this aider you can climb 20 plus feet quickly and easily. Remember to properly use your linemans belt when using this aider.

#4023

\$79.50





# Movable 3-Step Hook Aider

by Backwoods Mobile Gear

Built to function like the GC-ONE but with the S-hook that allows you to hook it to the bottom step of a stick. Also used with the V-Step system. Sturdy and well built.

#4027

\$72.78



## Movable 4-Step Hook Aider by Backwoods Mobile Gear

Just like 3-Step aider shown above but in a 4 step version for use with V Steps.

#5244

\$89.25






Single Step Sewn Climbing Stick Aider

#4020 \$17.25



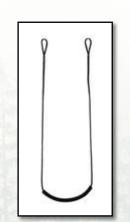
Double Step Sewn Climbing Stick Aider

#4022 \$26.75



Triple Step Sewn Climbing Stick Aider

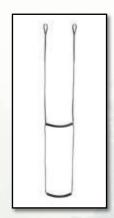
#4024 \$32.95



7/64 Amsteel® Single Step Aider

16" Step, 8" wide.


#4011 \$16.95



Amsteel® 2 Step Aider

8" wide.

#4012 \$23.00



3/16 Amsteel® 3 Step Mega Aider

Black. 8" wide.

#4013 \$38.89



#### Palisade Pack

The Palisade pack was purpose-built for saddle hunting gear & our 365-day hunting lifestyle. With an EVA Molded Foam Body & Bucket Fill Design this pack excels at allowing you access to your gear while hanging in the tree, helping you deploy cameras in the summer, post-season scouting, or any other job you do in the whitetail woods. The Palisade gives you a strong and durable pack that can literally hold its own.



Platform and stick carry straps are built in.



Outside pockets can be easily accessed.

#5026

\$194.00

#### The C.A.Y.S 2.0 Backpack

Wherever your hunt may take you, the C.A.Y.S 2.0 Pack has all the carrying capacity you need. This pack has Foam Air mesh padded straps and back panel to help keep you cool and comfortable as you move. Plenty of accessory pockets, a top loading main compartment, and hydration bladder compatibility. It also has its own Platform pocket that will fit just about any platform on the market along with a drop down pocket and compressions straps to carry your favorite set of climbing sticks, bow or gun.

- · Secondary organizer, side and accessory pockets
- Die Cut EVA foam air mesh padded shoulder straps and back panel
- Adjustable Sternum Strap
- · Waist Belt with molle to add accessory pouches to
- Updated Hi-Vis Trophyline Zipper Pulls
- Hydration Bladder Compatible
- Two long narrow pockets down the sides to hold most camera arms
- Drop pocket to carry sticks/bow/gun with side compressions straps
- Comes with extra nylon webbing strap to hang your pack from the tree
- Mossy Oak Bottomland
- Dimensions: 20.5" x 12.5" x 7.5"
- 1950 inches
- Overall weight: 3.6 lbs.





#5012

\$149.99

#### Crüzr Escape Pack

Designed for saddle hunting from the bottom up, this is one great pack! With room for your platform and sticks as well as rows of molle loops for plenty of fastening options, this pack is ready for the hunt. The waist belt

> features additional small pockets. Smaller back pouch is removable.



#CEPKS

\$210.00





#### Latitude Ranger 22 Pack

A full featured, purpose built pack with a generous amount of storage, interior pockets.

The platform flap has Molle loops for attaching extra gear, sticks, etc. 2200 cubic inches.

**#LATR22** 

\$224.99



#TLCP

\$149.99

#### Cypress Pack

- · 6 total usable pockets
- Top loading backpack with front EVA molded platform pocket
- Padded messenger style bag strap. Keep your platform and sticks on your pack while climbing and easily remove these items while climbing.
- Stiff back panel
- Upper Molle design to add additional pouches
- Updated quick detach buckles
- · 2 side water bottle pockets
- · H-VIS Trophyline zipper pulls
- Side compression straps to attach climbing sticks
- Bottom compression straps
- · Mossy Oak bottomland camo
- 21.5" x 15" x 6.25"
- · 2000 cubic inches
- Overall weight: 4.2 lbs.

#### **Dead Silent Systems**

#### Amsteel® Rope Attachments

Ditch all your bulky, clanky buckles and straps. Amsteel® rope is the ultimate upgrade for a stealth climbing system. Insanely strong, thin and so light it actually floats. No more buckles clinking together!

#### Hang Free™ Attachment System

Introducing the premier way to attach platforms or sticks. The sliding prussic knot now has an integrated tender for smooth adjustability. The 3/16 version is great for getting your platform or tree stand rock solid, while the 1/8" is used for climbing sticks.





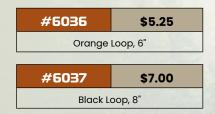


#HFAS3 \$36.99



#### Amsteel® Loops

These are handy in many ways. Add loops to your aider or attach to your saddle. The 8" size can be used to hang your sticks from your saddle as you climb.







8" loop used to attach a stick to your saddle as you climb.

#### Amsteel® Prussic Tender

For 8mm rope only

#ACPT \$7.99



#### **Prussic Loop**

6mm Prussic with sewn loop. Useful for backing up a descender or Ropeman. 13".

> #TRC13 \$19.00



#### **Dead Silent Systems**

#### Amsteel® Daisy Chain



Shown with Shikar 17" climbing stick

All of our daisy chains are made from Amsteel®. These daisy chains make attaching climbing sticks to the tree fast and quiet. The absence of anything metal allows for whisper quiet attachment and packing. The links are 2.5" making these easy to get on and off of any versa button. Also available in a heavier ½" thickness to use on platforms.

For sticks we recommend a double wrap, meaning to around the tree, under the button, and then around the tree again, pull tight, then loop into the closest loop. Much better than a single wrap.





Available in black!



Super compact!







#### Dog Bone Extenders

Two foot extensions for your other straps or daisy chain. Very handy. We recommend these for the original Cranford steps.

#6034	\$8.00
Bla	ıck

# Harken Cam Cleat for One Sticks

Bolts included. Specify type of stick. 1", 1¼" or Shikar.

#2504 \$49.00



#### One Stick Rope

Replacement rope for one sticks. 3/16 Full bury one stick rope. 7' long.





#### Gear Hugger Belt

A good value in a light, easy to use gear belt.

#5065

\$14.95



#### Fold n Go Gear Hanger

The perfect companion to your HYS Strap. Simply slip into the loops, all set, folds up out of the way if necessary.



\$19.99





#### **HYS Strap**

The ultimate public land legal gear hanger. You can hang it. You can girth hitch it. You can T-Hook it. You can wrap it around a tree trunk. You can wrap it around a branch. Whatever works for you.

The HYS Strap is made of high strength, mildew and rot resistant polyester that enables you to hang your stuff in whatever way makes sense to you. Put some stuff around the back side of the tree, some on the left, and some on the right. You can easily move your gear and position it wherever it makes sense for your style of hunting. To attach it, simply girth hitch it with any of the existing loops, or use the included T-hook for a quick connection. If you hunt small trees, cut it to length. You won't hurt anything.

The Fold n Go (above) works perfectly with the HYS Strap. You can use S-Biner Hooks for your gear.

- 7' long can be cut to length for hunter preference
- Ultra-light at 6 ounces
- ¾" webbing for ultra-packability
- 1¾" distance between "links"
- T-Hook included
- Coyote tan for maximum concealment









#5066

\$29.99

HYS Straps are not intended for life support systems like a lineman belt or tether.







Smaller, nesting package

#### Compact Gear Hanger Strap

Taking a proven design and making it even better with a folding bow hook that nests with the included gear hooks for a more compact package. Plus you get the benefit of the hook folding up out of the way.

#2450

\$44.00





#### Folding Bow Hook

The perfect bow hook for the mobile hunter. Slips into the loops on the HYS or Latitude straps, or any other 1" strap.

#5067

\$26.50



Attaching a platform to your saddle for the climb up.



#### S-Biner Gear Clips

Such a simple idea, so many uses. We use them to hang our platform from the saddle as we climb, or use them to attach your GPS, binoculars, etc. to your pack.

#5063

\$4.75 ea.

Size 4







#### Hero Clip

The hook that does it all - swivels, folds, clips. Use as a bow hook or gear hanger.

#HCL

\$34.95



#### **Latitude Bite Bow Hook**

Durable aluminum construction with a rubber coated folding bow hanger. The swiveling tree stand off gives you extra stability for those heavy loads.

**#LATBH** 

\$34.50

#### **Tethrd Quick Draw Bow Hook**

A simple solution that makes hanging your bow so much easier. Easily bolts to your riser with 2 bolts. Use with the HYS Strap or get the adapter below for use on any 3/4" strap.







#24TQ

\$14.78

#### Quick Draw Holster

Slide this on your bow hanger strap for a solid way to hang your bow. Quickly and easily unhook your bow. Reduces bow swinging on the hook. Black. 1".







#24QDH

\$16.25

#### Scorpion Gear Hook / Retriever

Left your pack at the base of the tree? No worries, this will bail you out. Small, light and folds into an easy-to-store position. Locks into open position.



#24TSH

\$45.12



#### HangFree™ EZ Clips



Unclip your stick easily!

Great for carrying your sticks or platform up the tree. Comes with 6" Paracord loops and a ¾ Quick Release side buckle. Easily girth hitch one side to your saddle and the other to your stick and up you go.





XL size is shown for hanging a climbing stick. Simply loop over the top step and pull tight.



Standard size



#### HangFree™ Gear Zips

Hang Free's Amsteel® Gear Zip (2 pack) is adjustable via a built in whoopie sling, ensuring you never lose or drop any gear! It is incredibly easy to use. You can have it attached and your gear cinched down in seconds!

Comes in black in regular or extra large size.

Made with a small fixed loop to girth hitch onto the Molle Webbing of your saddle and adjustable loop for hanging sticks, lineman's ropes and much more.

Cinch your gear and you'll never lose or drop another piece of gear again!

For climbing sticks, we recommend the XL size.

**Note:** Don't cinch too tightly, as it will be harder to slide the loop open.

#### Hang Free™ Molle Webbing Clip with Loop

The clips fit 1" Molle Webbing and has been designed to make climbing easier. The clips allow for you to quickly hang gear on your saddle's Molle loops.

Features an attached continuous loop for easily hooking on your climbing sticks.

Simple design, tough carbon fiber composite, quiet / easy to use. An easy way to carry your platform or sticks up the tree.





#50645 \$8.99

#### **Knee Pad Eliminator**

The ultimate in comfort for your knees. Lightweight and strong aluminum with a dense foam pad. Packs easily and attaches with a strap and cam lock. Rock solid on the tree. Comes with an elastic cord to give you options for attaching to your platform for packing or storage. We highly recommend these. Your knees will thank you!









\$89.99



#### **Deluxe Knee Pads**

- · Quiet, yet rigid grip
- · Cushion for all day comfort
- Stretch straps, with silent, quick detach buckles that make for easy walking
- Top / bottom detachable
- · Weight: 10 oz. per knee pad





#TLDK

\$69.98



#### **Knee Savers**

Trophyline Knee Savers are the final step in comfort when using any of our tree saddles. A set of Knee Savers can quickly and quietly be put on over your exterior clothing and be adjusted to fit anyone. These heavily padded Knee Savers will allow you to sit for long periods with your knees against the tree.

- Easy On-Easy Off straps with quick snap buckles
- Soft rubber cup
- Extra foam padding for all day comfort
- Thigh strap is elastic and moves with your body
- Calf strap is fixed webbing for secure placement
- Straps are extra long to go over layers of clothing in colder months



#5045

\$29.99

# BEAST SEAR

Simple attachment.



Sturdy aluminum core. 2-piece design.

# Z piece design.

Compact size stows in a pouch.

#### **HPE Hip Pinch Eliminator**

Considered one of the best new products from last year. This is a great way to make your saddle even more comfortable. No more hip pinch! Very simple to use and can be quickly unhooked if needed. One end can be locked to the saddle bridge so you don't drop it accidentally.

#HPE

\$48.00

#### Crüzr Knee Pad

Easily folds in half.

A simple and compact solution for knee comfort. 1" Foam.

#25CKP

\$29.99



#### Ape Canyon Back Band

The best way to add support to your saddle for those long days in the tree. Simply slip the back pad around your upper or lower back and under your arms. Clip nylon webbing strap into your Bridge carabiner. Pull the side adjustments to adjust length to your liking. Lean back and relax!

- Back padded area is 29"L x 4.75"W
- Totally adjustable using the side adjustment.
   You're able to pull it as tight as you want or let it way out to use like a recliner.
- · Won't dig into you
- Easily rolls up and stuffs away for easy transporting

#5042

\$29.99



#### Rappel System Hip Pack

An excellent option for those who prefer to not hang bags on their saddles. The waist belt rides above your saddle belt, allowing you to swing the bag to either side or behind you. The thigh strap can be used to keep the bag from flopping when you walk, or left unattached. Store your climbing ropes inside and use the Molle loops to clip extra gear on. In the tree you can hang it from your gear belt.



\$48.50





Large enough to hold a 40ft. rappel system for one sticking.

#### **Primos Tall Trigger Stick**

The Primos Trigger Stick Gen 3 adjusts to your desired height with just one hand and the pull of a trigger. The new Locking Leg Angles give you more stability at more angles in the field. The new Quick Detach Yoke System with integrated lock makes it easier than ever to switch from gun to optics. Adjusts from 24" to 62" height. Great for the spot and stalk hunter.



\$221.50



# **High-N-Dry Brush Chaps** by Dan's Hunting Gear

The perfect choice for those post season scouting trips, mushroom hunting or anytime you need to plow through briars. Water resistant with easy on / off zipper. We use these and highly recommend them.

Thigh Size (Required)				
S - 24"	M - 26"	L - 28"	XL- 30"	2XL - 32"
To determine your correct size, measure around the biggest part of your thigh and add 3".				
Inseam Size (Required)				
			1 /	
26"	28"	30"	32"	34"



#BCD

#### 550 Paracord

Paracord is the hunter's friend. From bow ropes to tie downs, this is tough stuff. We use it as presets for SRT rope climbing.

**USE TIP:** Replace your trail camera straps with paracord to help keep them unnoticed.



#5005	\$4.99
	25'
#5502	\$46.00
250	D' Roll
#5501	\$105.00
1000	'Spool

\$54.99

#### **Huntin' Hoist**





The Huntin' Hoist is a self retracting hunter's rope for tree stand hunters. Model #230 has 30 feet of braided rope in its tough injection molded case. The rope pays out as you climb and reels in as you lift your gear into the tree. Slack is eliminated so you never end up with 30 feet of rope in your lap or in the briars at the base of your tree. Its super duty belt clip easily attaches to your trouser or fanny pack belt as well as the strapping on any tree stand. A lanyard attachment point allows you yet another fastening option. We used it for our rappel pull down rope and found it to work very well.

As if the product wasn't unique enough it also features Doyle's Gear Cinch a patented choker that eliminates the flimsy plastic and noisy metal clasps common on hunter's utility ropes. The Cinch conforms to any shape effortlessly grasping your bow and arrow, gun or gear. Attach your gear to the Hoist with Doyle's Gear Cinch and climb. Leave your rope worries behind!

#DHH

\$34.99

### Low Down™ Trail Cam Viewer A trail cam viewer that really works!

- SnapShot new feature allows you to save video freeze frame and turn it into a "snapshot" which can be saved as a picture as well as easily enlarged for close-up viewing.
- Easy Scroll move from start of the SD card to the end with a touch of your finger, even with thousands of pictures.
- No more micro SD save card! Low Down™ now uses only full-size SD cards up to 128gb!
- Built-in navigation "help system" no need to read any instructions.
- · You can use LOWDOWN to format your SD cards too!



#LDV

\$349.99





#### Low Down™ Shoulder Bag

Protect your investment with this padded bag.

- Easy carry handle
- 2 zipper storage pouches
- Adjustable shoulder strap
- Durable weather-resistant fabric

#LDB

\$60.00

#### **Deception Scents**

Kill more than just deer. Kill your scent first.

Provides a remarkable solution to eliminate scents. Our Laundry Scent Eliminator is used to pre-treat your clothing and gear between trips to the woods. This will also remove any sour smells from your washer! This product has been around for over a decade eliminating odor in different industries. Eliminate your scent, and be more unseen! Use the Field Spray on your boots, pants and other gear for that final edge.



#6050	\$14.99
32 fl. oz. Field Spray	

#6052	\$19.75
½ Gallon Laundry Wash	

#### Deception Body Wash

Odor eliminating body wash comes in a 16 oz. bottle and is to be used in your shower before going out to the stand. Designed for use on your skin, our hunting scent eliminator produces a thick lather that makes you more than unseen while on the hunt.

Attacks the source. If you struggle with strong sweat and body odor, give this a try.



#### **Deception Fast Gas Canisters**

Nothing ruins a hunt faster than being winded. By eliminating scent at the molecular level, Deception makes being winded a problem of the past. The D2 Fast Gas comes standard with 6 canisters perfect for small enclosed spaces, and is used in our Fast Gas Locker. Eliminate the odors



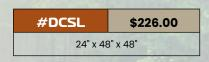
from your clothes and gear before your next hunt and be more than unseen.

#DFG	\$29.98
6 canisters p	oer package

#### **Clothing Locker**

Place your clothes and equipment in our Fast Gas Locker and annihilate the odors in every stitch and groove. Nothing can hide from our fast gas inside this locker! Odors are wiped out at the molecular level. Safe for all clothes, elastic, rubber and metal. Does not leave any chemical residue on clothing.

It's science. Deception eliminates every odor from your gear using our revolutionary oxidizing fast gas. A purchase comes complete with the Fast Gas Locker and 6 D2 Fast Gas canisters.





6 Fast Gas canisters included



**HME Hunter's Combo Pack** 

#HMEC

\$26.80



**Hot Shot Hand Muff** 

#HSHM

\$28.50

#### Tether Locker

This is a must have addition to any rappel kit! Keeps your rope snug and tight to the tree, but allows easy adjustment and removal.

#5074

\$18.00





#### Aider Management

#### Pack n Play Plus

Pack up your aider like a pro with this handy roll flap. Simply roll up and cinch tight. To drop the aider, just unhook the G hooks. Color varies.



\$39.95

Updated design now features an interior pocket and super quiet fabric.





#### **Trophyline Dry Bag**

Keep your gear dry on that boat ride across the lake to your secret hunting spot.

- 50L dry bag
- Completely waterproof / airtight
- 2 internal organization mesh pockets
- Welded waterproof locking zipper
- Shoulder carry strap and backpack straps
- Abrasion resistant bottom coating
- · High vis exterior molle loops
- Weight: 2 lbs. 12 oz.

#TLDB

\$159.99







#### Hunters Specialties Scent Safe Deluxe Travel Bag

This durable bag is perfect for carrying clothing and gear. Features tri-layered barrier to stop all odor transfer. Specially formulated foil on the inside locks out odors, with a durable nylon inner and outer layer to withstand the rigors of hunting. Large enough to hold bulky clothing.

**#HSSB** 

\$64.99



#### **Mobile Gear Tote**

- · Comes with waterproof kneeling pad.
- Molle and pockets on the outside
- · Pocket on the inside
- Packable. Folds down to storage (5" H when folded down)
- 29"L x 15"W x 12"H
- Weight: 3½ lbs.

**#TLMGT** 

\$119.98



#### Titan 3D Leafy Suit







Realtree Edge Camo

Realtree Timber Camo

MossyOak Obsession Camo

Made of a strong Breathable-No-See-Um Liner, the 3D leafy suit is very breathable. Unlike traditional ghillie suits, the 3D leaves do not catch on branches or pick up twigs and stickers. The detailed deep leaf cuts make the leaves stand out more, giving you more depth in your 3D profile. A special material is used that produces a soft yet firm leaf. This causes the leaves to protrude more but also allows them to sway in the wind. The jacket has an attached hood with a draw cord to cinch up tight to your face, 2 zippered pockets and elastic on the waist. Snaps keep the front closed. The pants have elastic cuffs and an elastic waist with a locking draw cord. Carry bag included. Specify camo choice and S/M or L/XL when ordering.

#T3D

\$89.98







Add \$12.00

#### **Ghost Blind Predator**

It becomes any natural camo pattern you want it to be. Constructed of fluted polypropylene the back side of the blind has the Ghost Blind camo pattern while the mirrored panels on the front side of the blind are made of a lightweight and weather-resistance polystyrene that resists breaking or cracking. The pre-angled mirrored panels reflect the earths ground floor and natural surroundings. The Predator Blind is a 4 panel unit made for those who want to hunt sitting comfortably in a chair. Great for hunting with gun, compound bow, crossbow or traditional bow. Blind weighs 12 lbs. 102"W x 46"H. When folded it measures approximately 16" x 25½". Includes blind, 2" carry straps, 4 tent stakes, 4 tie downs, 2 bungee cords and set up instructions.

#GBPR

\$325.00

#### The Kill Suit Ghillie







Green Camo Brown Camo Snow Camo

Quiet, poncho length suit lets you disappear into the woods and brush. An excellent option for the open country deer stalker, predator or turkey hunter. Available in green, brown or snow camo. Specify when ordering.

For bow hunting, trim suit as needed for string clearance.

#KSG \$119.00

#### XOP Ultralight Hang-On Treestand

**Cold World** is a lightweight hang-on with a plethora of features. Equipped with a fully leveling seat and platform, it provides an exceptional option for all your ultralight endeavors. Its 4-point bracket allows efficient placement in a variety of trees. The shape and width offer an abundance of standing room, as well as stable shot stances. Cold World incorporates their Dura-Grip technology to create traction that is unparalleled in any other tree stand. The seat is comfortable, with an ergonomic design and Quick-Lock system that allows the seat to be used as a shelf during transportation. Featuring a minimalist design, Cold World offers integrated stick attachment points and dual fast strap buttons to quickly place your stand. The platform has enough room for your feet while still being fairly compact.

#### #3050

#### \$389.00

#### Specs/Features:

- · Weight: 7.5 lbs.
- Weight rating: 350 lbs.
- Platform dimensions: 17.5" x 26"
- Seat Height: 18"
- Seat dimensions: 8" x 11"
- Quick-Lock seat platform
- Material: 6061 Aluminum
- · Grip: Dura-Grip
- Fully adjustable seat and platform
- Ultralight seat cushion
- ASTM F2123-21, F3249-20
- Manufacturer Lifetime Metal Warranty







#### Walker Game Ear HD Elite



Can't hear those bucks sneaking in anymore? Me too. So I got a Game Ear, and let me tell you, I feel handicapped without it.

**Use Tip:** Using one in each ear will make it easier to pinpoint sound direction.

#WGE

\$193.75



# Princeton Tech Remix LED Headlamp

Excellent battery life. Light and compact. 450 Max lumens. Available in red, green, blue and white.

#PTHL

\$49.89



#### Carbo Mask Face Paint

Carbon and clay based. Easy to use squeeze tubes.

#CM3

\$19.99



Hands free & secure



Silent, quick release buckle.



Tilt & move easily.



Use as a steady rest for those tough shots. Adjusts easily.

#### MHS Gun Harness

The perfect match for Kozy Kote users that rifle hunt. Keeps your gun right where you want it for minimal movement and quick shots. Easily adjusts up and down. Tilt gun up or down quickly. Quick release buckles.

#MHSGH

\$19.95

#### Includes:


- Tree strap
- Gun harness with clip

### Mapping Trophy Bucks by Brad Herndon

If I could have only one book on deer hunting, this is the one. Filled with real life stories and examples, each chapter brings a wealth of knowledge about the use of terrain features and how deer move through them. Paperback. 191 pages.

**#24MTB** 

\$39.95








# Bowhunting Public Land Whitetails

by Tony J. Peterson

Throughout this comprehensive book you'll read about Peterson's detailed scouting strategies, his top gear choices and how he plans - and executes - hunts on pressured public land. Paperback. 126 pages.

#24TJP

\$19.95



# Bowhunting Pressured Whitetails by John Eberhart & Chris Eberhart

Expert techniques for taking big, wary bucks. Paperback. 192 pages.

#BPW

\$29.99



### Whitetails, Etc. by Gene Wensel

New, full color, hard back book. 19 chapters on whitetails and 17 chapters on subjects Gene would like to share info about. Very informative as well as entertaining. 300+ pages.

#GW25

\$84.00



# Bowhunting Whitetails the Eberhart Way by John Eberhart & Chris Eberhart

A comprehensive look at the system they have used to harvest dozens of hardhunted

bucks. Covers scouting, access, equipment, scent control, etc. Paperback. 272 pages.

#BPW

\$29.99

## Knots at Work by Jeff Jepson

If you want to learn more about knots and rigging used to climb trees, here is a handy pocket-sized guide. Learn how to tie the Distel Hitch, Swabich, and many others. Just as important is the information on why and how certain hitches are used instead of others. Paperback. 185 pages.



\$28.95

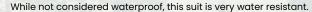


#### **Kozy Kote**









Finally, a good body suit for saddle hunters. Stay Kozy warm on those icy winter hunts. Magnetic arm openings, removable booties. Custom sewn slots for your saddle bridge. Must be used with a clip on type bridge. we can modify any bridge to be clip on. Call us with questions.

Rolls up into a sleeping bag size with included backpack straps. Comes with removable snap-on blaze orange vest.

The benefit of separate booties is it's much easier to put the suit on. We recommend putting the booties on first, then slipping into the legs. This keeps the suit legs cleaner inside.

Medium - under 5'10" tall Large - over 5'10" tall

Available in Camo or Grey.

#### Includes:

- Suit
- · 2 Booties
- · Snap on orange Vest

**#KOKT** 

\$449.00

Call for sizing questions.

#### **Kozy Booties**



Now the booties are available as a separate item. These make a huge difference in how warm your feet stay. Completely silent. Camo or Grey.

**#KOBT2** 

\$159.99



6652 County Road 203 Millersburg, OH 44654

330.674.9609

#### Visit Our Showroom

Mon: 8-8
Tues-Fri: 8-4:30
Sat: 8-12
Sun: Closed



#### **New Product Hotline**

Call 720.716.6139 for user tips, product reviews and new gear on the market.

# Product Spotlight...

